

## 3M<sup>™</sup> Glass Finishes

3M<sup>™</sup> FASARA<sup>™</sup> Glass Finishes
3M<sup>™</sup> DI-NOC<sup>™</sup> Glass Finishes
3M<sup>™</sup> CRYSTAL Dusted and Frosted Glass Finishes
3M<sup>™</sup> DICHROIC Glass Finishes

2020-2021

## **3M<sup>™</sup> Glass Finishes**

With over 100+ unique designs, patterns and textures, 3M<sup>™</sup> Glass Finishes give you an easy way to add that extra element of design to your space.

At 3M we offer a variety of portfolios to choose from — each developed with a specific design need in mind, including: 3M<sup>™</sup> FASARA<sup>™</sup> Glass Finishes, 3M<sup>™</sup> DI-NOC<sup>™</sup> Glass Finishes, 3M<sup>™</sup> CRYSTAL Dusted and Frosted Glass Finishes, and 3M<sup>™</sup> DICHROIC Glass Finishes.

All glass finish films are ideal for privacy and decorative applications in offices, hotels, retail stores, restaurants, healthcare environments, and designed for ease of application and cleaning.

#### Apply to nearly any glass surface

3M<sup>™</sup> Glass Finishes can be easily applied to most new or existing glass surfaces. They require no extra hardware or setup — and no added maintenance or special cleaning. Also, as needs change, these decorative films can be quickly applied and removed.



Windows



**Staircases** 







**Partitions** 



Corridors



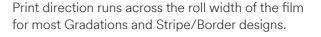
## **3M<sup>™</sup> FASARA<sup>™</sup> Glass Finishes**

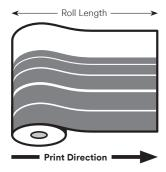
- Made from a durable polyester film with a pressuresensitive adhesive backing
- Capture the look of custom etched, cut or sandblasted glass
- Choose from a variety of patterns created in collaboration with leading designers from across the globe
- ► Tailor the light, privacy and style of your space
- Whiteboard WH-111G can turn any glass surface into a writable, erasable canvas

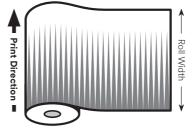


#### 3M<sup>™</sup> FASARA<sup>™</sup> Print Direction

Print direction runs down the roll length of the film for most designs that are not Gradation, for Venetian Gradation, and for Illumina Silky-W and -S single panel sheets.







### 3M<sup>™</sup> FASARA<sup>™</sup> Gradation Transmission

100% Transmission Clear Film (Most Transparent)	Lo

ower % Transmission\_\_\_\_\_ Pattern Area\_\_\_\_\_ (Least Transparent)\_\_\_\_\_ For Gradations, percent Transmission is an estimate of Visible Light Transmission for the most transparent and least transparent sections of the pattern. These values are typical but not warranted.

- ► NEW portfolio added to our glass finishes collection
- Provides durable glass surfaces with a dimensional appearance
- ► Apply under glass surfaces including walls, panels, table tops, shelves, fixtures and more
- Available in opaque designs such as abstract, stone, fabric, woodgrain and metallic



## **3M<sup>™</sup> CRYSTAL Dusted and Frosted Glass Finishes**

- Achieve the look of sandblasted or etched glass
- Create custom cut shapes to promote your brand and design
- Provide privacy in interior or exterior spaces while keeping an open feel



## **3M<sup>™</sup> DICHROIC Glass Finishes**

- Create dynamic, color-shifting appearance in cool or warm tones influenced by the environment
- ► Apply film on exterior or interior glass surfaces
- Transparent dichroic color effect changes color when viewed from different angles



## Contents

#### 3M<sup>™</sup> Glass Finishes

-					
Pg.	Pattern Name	Product Code	width	length	same color
New	Designs <b>3M<sup>™</sup> F</b>	ASARA Glass Fil			
7	Cloud Narrow Light Gray	SH2GFCNL	50 in. (1270mm)	98.4 ft. (30m)	_
7	Cloud Narrow Blue Gray	SH2FGCNB	50 in. (1270mm)	98.4 ft. (30m)	_
7	Cloud Narrow Dark Gray	SH2FGCND	50 in. (1270mm)	98.4 ft. (30m)	_
New	Designs <b>3M™ F</b> A	ASARA <sup>™</sup> Glass Fi	nishes Frost	/Matte	
7	Milky Milky Light Gray	SH2MAMML	50 in. (1270mm)	98.4 ft. (30m)	_
7	Milky Milky Dark Gray	SH2MAMMD	50 in. (1270mm)	98.4 ft. (30m)	_
7	Milky Milky Blue Gray	SH2MAMMB	50 in. (1270mm)	98.4 ft. (30m)	_
New	Designs <b>3M™ F</b> 4	ASARA <sup>™</sup> Glass Fi	nishes Embo	SS	
9	Cross Hairline Matte	SH2CHMA	48 in. (1220mm)	98.4 ft. (30m)	_
9	Cross Hairline Sucre	SH2CHSC	48 in. (1220mm)	98.4 ft. (30m)	_
9	Cross Hairline Milky	SH2CHML	48 in. (1220mm)	98.4 ft. (30m)	
9	Cross Hairline Matte Light Gray	SH2CHMAL	48 in. (1220mm)	98.4 ft. (30m)	_
9	Cross Hairline Matte Blue Gray	SH2CHMAB	48 in. (1220mm)	98.4 ft. (30m)	_
9	Wave Matte	SH2LWMA	48 in. (1220mm)	98.4 ft. (30m)	_
9	Mosaic Matte	SH2MMA	48 in. (1220mm)	98.4 ft. (30m)	
9	Hairline Matte	SH2HLMA	48 in. (1220mm)	98.4 ft. (30m)	
New	Designs <b>3M™ D</b> I	-NOC <sup>™</sup> Glass Fi	. ,		
11	DG-1716 Metallic Hairline	_	48 in. (1220mm)	82.0 ft. (25m)	_
11	DG-379 Metallic Hairline	_	48 in. (1220mm)	82.0 ft. (25m)	_
11	DG-432 Metallic	_	48 in. (1220mm)	82.0 ft. (25m)	
11	DG-1786 Textile	_	48 in. (1220mm)	82.0 ft. (25m)	_
11	DG-1689 Textile Silk	_	48 in. (1220mm)	82.0 ft. (25m)	_
11	DG-1156 Textile Silk	_	48 in. (1220mm)	82.0 ft. (25m)	_
11	DG-1613 Textile Silk	_	48 in. (1220mm)	82.0 ft. (25m)	_
11	DG-1129 Fine Wood	_	48 in. (1220mm)	82.0 ft. (25m)	_
11	DG-1022 Fine Wood	_	48 in. (1220mm)	82.0 ft. (25m)	_
11	DG-1751 Fine Wood	_	48 in. (1220mm)	82.0 ft. (25m)	_
13	DG-1678 Abstract	_	48 in. (1220mm)	82.0 ft. (25m)	
13	DG-1528 Abstract	_	48 in. (1220mm)	82.0 ft. (25m)	_
13	DG-1161 Abstract	_	48 in. (1220mm)	82.0 ft. (25m)	_
13	DG-1831 Stone	_	48 in. (1220mm)	82.0 ft. (25m)	_
13	DG-1587 Stone	_	48 in. (1220mm)	82.0 ft. (25m)	_
13	DG-1719 Motar/Stucco	_	48 in. (1220mm)	82.0 ft. (25m)	
13	DG-503 Solid Color	_	48 in. (1220mm)	82.0 ft. (25m)	_
13	DG-504 Solid Color	_	48 in. (1220mm)	82.0 ft. (25m)	
	30110 00101		(1220mm)	(25M)	

#### 3M<sup>™</sup> FASARA<sup>™</sup> Glass Finishes

SIVI	FASARA G		es		
Pg.	Pattern Name	Product Code	width	length	same color
Fros	t/Matte				
15	Matte Crystal 2	SH2MACRX2	50 in. (1270mm)	98.4 ft. (30m)	_
	Matte		50/60 in.	98.4 ft.	
15	Crystal-i	SH2MACR-I	(1270/1524mm)	(30m)	-
15	Fine Crystal	SH2FNCR	50/60 in. (1270/1524mm)	98.4 ft. (30m)	_
15	Mare	SH2FGMR	50 in. (1270mm)	98.4 ft. (30m)	Sabrina
15	Milky White	SH2MAML	40/50/60 in. (1016/1270/1524mm)	196.8 ft. (60m)	—
15	Glace	SH2MAGL	50 in. (1270mm)	98.4 ft. (30m)	Several Patterns
15	Luce	SH2FGLU	50 in. (1270mm)	98.4 ft. (30m)	Several Patterns
15	Milky Crystal	SH2MLCRX	50 in. (1270mm)	98.4 ft. (30m)	_
15	Milky Milky	SH2MAMM	50/60 in. (1270/1524mm)	98.4 ft. (30m)	_
15	Lausanne	SH2EMLA	40/50 in. (1016/1270mm)	98.4 ft. (30m)	_
15	Oslo	SH2EMOS	40/50/60 in. (1016/1270/1524mm)	98.4 ft. (30m)	_
15	Essen	SH2EMES	50 in. (1270mm)	98.4 ft. (30m)	_
15	Chamonix	SH2EMCH	50 in. (1270mm)	98.4 ft. (30m)	_
15	Cielo	SH2FGCE	50 in. (1270mm)	98.4 ft. (30m)	Aerina
15	<b>Opaque</b> White	SH2MAOW	49.2 in. (1250mm)	98.4 ft. (30m)	_
15	<b>Opaque</b> Black	SH2BKOP	50 in. (1270mm)	98.4 ft. (30m)	Illumina Black
15	Reflect	RE1SIAR	50 in. (1270mm)	98.4 ft. (30m)	Several Patterns
15	Whiteboard	WH-111-G	49.2 in. (1250mm)	98.4 ft. (30m)	_
Grad	dation		(,	(000)	
	Cloud	SH2FGCL	60 in.	98.4 ft.	_
17	White Cloud Narrow	SH2FGCN	(1524mm) 50 in.	(30m) 98.4 ft.	
	White Illumina	SH2SSIM-S	(1270mm) 50 in.	(30m) 98.4 ft.	
17	Silky-S		(1270mm)	(30m)	_
	<b>Illumina</b> Silky-W	SH2SSIM-W	50 in. (1270mm)	98.4 ft. (30m)	—
19	Diamond Ghost Reflect	SH2SIDGR	50 in. (1270mm)	98.4 ft. (30m)	Reflect
19	Diamond Reflect	SH2SIDR	50 in. (1270mm)	98.4 ft. (30m)	Reflect
19	Illumina Reflect	SH2SIIM	50 in. (1270mm)	98.4 ft. (30m)	_
19	Illumina	SH2FGIM	50 in. (1270mm)	98.4 ft. (30m)	Luce
19	Illumina-g	SH2FGIM-G	50 in. (1270mm)	98.4 ft. (30m)	Glace
19	Illumina Black	SH2BKIM	50 in. (1270mm)	98.4 ft. (30m)	Opague Black
21	Diamond	SH2FGDM	50 in. (1270mm)	98.4 ft. (30m)	Luce
21	Tsurugi	SH2FGTG	50 in. (1270mm)	98.4 ft. (30m)	_
21	Venetian	SH2FGVN	50 in. (1270mm)	98.4 ft. (30m)	Luce
21	Aerina	SH2FGAR	50 in. (1270mm)	98.4 ft. (30m)	Cielo
21	Sabrina	SH2FGSB	50 in. (1270mm)	98.4 ft. (30m)	Mare
21	Lontano	SH2FGLO	50 in. (1270mm)	(30m) 98.4 ft. (30m)	
	1			(3011)	

🔆 For exterior applications

## Contents

#### 3M<sup>™</sup> FASARA<sup>™</sup> Glass Finishes

Pg.	Pattern Name	Product Code	width	length	same color
Natu	ural/Washi				
23	Pyrgos	SH2TPG	60 in. (1524mm)	98.4 ft. (30m)	_
23	Frost Walnut	SH2PTFW	60 in. (1524mm)	98.4 ft. (30m)	_
23	Frost Walnut Smoke	SH2PTFWS	60 in. (1524mm)	98.4 ft. (30m)	_
23	Rikyu	SH2PTRK	50 in. (1270mm)	98.4 ft. (30m)	_
23	Straight Washi	SH2FGSW	50 in. (1270mm)	98.4 ft. (30m)	_
23	Sagano	SH2PTSA2	50 in. (1270mm)	98.4 ft. (30m)	_
23	Yamato	SH2PTYA	50 in. (1270mm)	98.4 ft. (30m)	_
23	Altair	SH2FGAT	50 in. (1270mm)	98.4 ft. (30m)	_
23	<b>Grain</b> Silver	SH2CSGS	50 in. (1270mm)	98.4 ft. (30m)	_
23	<b>Grain</b> Champagne Gold	SH2CSGC	50 in. (1270mm)	98.4 ft. (30m)	_
23	Vega	SH2GFVG	50 in. (1270mm)	98.4 ft. (30m)	_
Fabr	ic				
25	Linen Crystal	SH2LNCR	50 in. (1270mm)	98.4 ft. (30m)	_
25	Burlap	SH2FGBL	50 in. (1270mm)	98.4 ft. (30m)	_
25	<b>Burlap</b> Champagne Gold	SH2CSBLC	50 in. (1270mm)	98.4 ft. (30m)	_
25	Canvas	SH2FGCV	50 in. (1270mm)	98.4 ft. (30m)	_
25	<b>Canvas</b> Champagne Gold	SH2CSCVC	50 in. (1270mm)	98.4 ft. (30m)	_
25	Linen	SH2FGLN	50 in. (1270mm)	98.4 ft. (30m)	—
25	Sensai Linen	SH2FGSE	50 in. (1270mm)	98.4 ft. (30m)	_
25	Sensai Linen Champagne Gold	SH2CSSEC	50 in. (1270mm)	98.4 ft. (30m)	—
25	Buckram	SH2FGBU	50 in. (1270mm)	98.4 ft. (30m)	—
25	Buckram Pearl + Gray	SH2FGBUG	50 in. (1270mm)	98.4 ft. (30m)	_
25	Weave Pearl + Dark Gray	SH2MWG	50 in. (1270mm)	98.4 ft. (30m)	_
25	<b>Weave</b> Pearl	SH2EMWP	50 in. (1270mm)	98.4 ft. (30m)	_
Geo	metric				
27	Grid	SH2FGGD	50 in. (1270mm)	98.4 ft. (30m)	Luce
27	Grid Reflect	SH2SIGDR	50 in. (1270mm)	98.4 ft. (30m)	Reflect
27	Chain Mesh Reflect	SH2SICMR	50 in. (1270mm)	98.4 ft. (30m)	Reflect
27	Cut Glass	SH2CSC	50 in. (1270mm)	98.4 ft. (30m)	_
27	<b>Cut Glass</b> Pearl	SH2CSCP	50 in. (1270mm)	98.4 ft. (30m)	_
27	Cut Glass Silver	SH2CSCS	50 in. (1270mm)	98.4 ft. (30m)	_

#### 3M<sup>™</sup> FASARA<sup>™</sup> Glass Finishes

Pg.	Pattern Name	Product Code	width	length	same color
Strip	be				
29	<b>Fusion</b> Pearl	SH2CSFP	50 in. (1270mm)	98.4 ft. (30m)	_
29	String	SH2PTST	50 in. (1270mm)	98.4 ft. (30m)	_
29	Wind	SH2PTWD	50 in. (1270mm)	98.4 ft. (30m)	_
29	String Reverse	SH2PTSTR	50 in. (1270mm)	98.4 ft. (30m)	_
29	Safari	SH2PTSR	50 in. (1270mm)	98.4 ft. (30m)	_
29	Fine String	SH2PTFS	50 in. (1270mm)	98.4 ft. (30m)	—
31	Arpa	SH2FGAP	50 in. (1270mm)	98.4 ft. (30m)	Luce
31	Arpa Crystal	SH2APCR	50 in. (1270mm)	98.4 ft. (30m)	
31	<b>Arpa</b> Black	SH2BKAP	50 in. (1270mm)	98.4 ft. (30m)	_
31	Fine	SH2FGFN	50 in. (1270mm)	98.4 ft. (30m)	Luce
31	Seattle	SH2DGST	50 in. (1270mm)	98.4 ft. (30m)	_
31	Seattle Fine	SH2DGST-f	50 in. (1270mm)	98.4 ft. (30m)	_
31	Shutie	SH2FGST	50 in. (1270mm)	98.4 ft. (30m)	Luce
31	Shutie Black	SH2BKST	50 in. (1270mm)	98.4 ft. (30m)	_
Strip	be/Border				
33	Leise	SH2FGLS	50 in. (1270mm)	98.4 ft. (30m)	Luce
33	Paracell	SH2FGPR	50 in. (1270mm)	98.4 ft. (30m)	Luce
33	Slat	SH2FGSL	50 in. (1270mm)	98.4 ft. (30m)	Luce
33	Slat-g	SH2FGSL-G	50 in. (1270mm)	98.4 ft. (30m)	Glace
Dot					
35	Aura 9	SH2PCA9	50 in. (1270mm)	98.4 ft. (30m)	_
35	Luna 9	SH2PCL9	50 in. (1270mm)	98.4 ft. (30m)	Luce
35	Luna 6	SH2PCL6	50 in. (1270mm)	98.4 ft. (30m)	Luce
35	Vista	SH2FGVI	50 in. (1270mm)	98.4 ft. (30m)	Luce
35	Shizuku	SH2FGSK	50 in. (1270mm)	98.4 ft. (30m)	_
35	Kanon	SH2FGKN	50 in. (1270mm)	98.4 ft. (30m)	_

#### 3M<sup>™</sup> CRYSTAL Dusted and Frosted Glass Finishes

Pg.	Pattern Name	Product Code	width	length
CRY	STAL Dusted an	d Frosted		
37	Dusted White	7725SE-314	48/60 in. (1220/1524mm)	150 ft. (46m)
37	Frosted White	7725SE-324	48/60 in. (1220/1524mm)	150 ft. (46m)
37	Frosted Gold	7725SE-331	48 in. (1220mm)	150 ft. (46m)

#### 3M<sup>™</sup> DICHROIC Glass Finishes

Pg.	Pattern Name	Product Code	width	length
DIC	HROIC			
37	Blaze	DF-PA Blaze	48 in. (1220mm)	98.4 ft. (30m)
37	Chill	DF-PA Chill	48 in. (1220mm)	98.4 ft. (30m)



Cloud Narrow Light Gray SH2FGCNL

# NEW DESIGNS

Our global design team has leveraged the latest trends from regions and markets around the world to deliver the best results for your projects.

100%

## Gradation




Cloud Narrow Light Gray SH2FGCNL

Cloud Narrow Blue Gray SH2FGCNB



Cloud Narrow Dark Gray SH2FGCND

**Frost/Matte** 



Milky Milky Light Gray SH2MAMML




Milky Milky Dark Gray SH2MAMMD

7


New Designs

## Emboss




New Designs


## Emboss



Cross Hairline Matte SH2CHMA



Cross Hairline Milky



**Cross Hairline** Matte Light Gray SH2CHMAL



Wave Matte SH2LWMA



Cross Hairline Sucre sh2chsc



Cross Hairline Matte Blue Gray sh2CHMAB

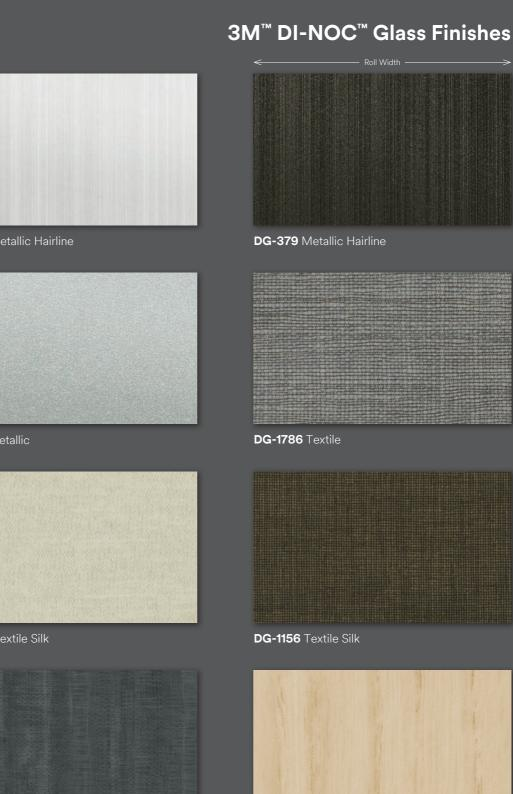


Mosaic Matte SH2SMMA

Hairline Matte SH2HLMA



New Designs



DG-1716 Metallic Hairline



DG-432 Metallic



DG-1689 Textile Silk



DG-1613 Textile Silk



DG-1022 Fine Wood








DG-1129 Fine Wood



DG-1751 Fine Wood



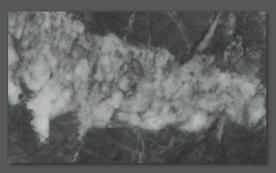
New Designs



DG-1678 Abstract




DG-1161 Abstract




DG-1587 Stone



DG-503 Solid Color



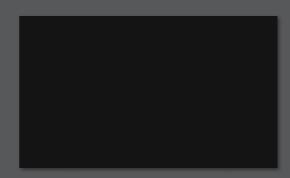
DG-1528 Abstract



DG-1831 Stone



DG-1719 Mortar/Stucco



DG-504 Solid Color

### **Frost/Matte**



Matte Crystal 2 SH2MACRX2



Mare SH2FGMR



Luce SH2FGLU



Lausanne SH2EMLA



Chamonix SH2EMCH



**Ораque** Black sн2вкор



Matte Crystal-i SH2MACR-I



Milky White SH2MAML



Milky Crystal SH2MLCRX Arterior



Oslo SH2EMOS



Cielo SH2FGCE



Reflect RE1SIAR



Fine Crystal SH2FNCR



Glace SH2MAGL



**Milky** Milky sh2mamm



Essen SH2EMES



Opaque White SH2MAOW



Whiteboard (dry erase) WH-111-G

#### **Frost/Matte**



Matte Crystal 2 SH2MACRX2



Mare SH2FGMR



Luce SH2FGLU



Lausanne SH2EMLA



Chamonix SH2EMCH



**Ораque** Black sн2вкор



Matte Crystal-i SH2MACR-I



Milky White SH2MAML



Milky Crystal SH2MLCRX ALErterior



Oslo SH2EMOS



Cielo SH2FGCE



Reflect RE1SIAR



Fine Crystal SH2FNCR




Glace SH2MAGL



**Milky** Milky sh2mamm




Essen SH2EMES



**Ораque** White sн2маоw




Whiteboard (dry erase) WH-111-G



Cloud White SH2FGCL



Illumina Silky-W SH2SSIM-W



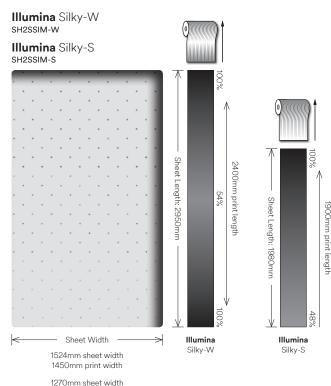
Cloud is a center gradation available in full rolls with the print direction across the roll. The gradation becomes transparent at both edges across the roll.

#### Cloud

Roll width: 1524mm with 240mm print width in center.

#### **Cloud Narrow**

Roll width: 1270mm with 100mm print width in center.



1210mm print width

Illumina Silky-W and Illumina Silky-S are provided in single panel sheets with the print direction down the sheet length, wound on a small roll.

The printed area for Illumina Silky does not continue all the way to the width of the sheets.

#### Illumina Silky-W

A center gradation which becomes transparent at both ends of the sheet.

Sheet size: 2950mm x 1524mm Printed area: 2400mm x 1450mm

Sheet size: 2950mm x 1270mm Printed area: 2400mm x 1210mm

#### Illumina Silky-S

A single gradation that becomes transparent on one end of the sheet. Sheet size: 1980mm x 1524mm Printed area: 1900mm x 1450mm Sheet size: 1980mm x 1270mm Printed area: 1900mm x 1210mm




Illumina Reflect

Illumina


Illumina-g



19



SH2FGLU



Illumina Reflect Illumina


Illumina-g

Aerina

Lontano

20

21



SH2FGMR

SH2FGCE

## Natural/Washi



Vega SH2FGVG



Pyrgos SH2PTPG



Frost Walnut SH2PTFW



Straight Washi SH2FGSW



Grain Silver



Sagano SH2PTSA2



Grain Champagne Gold sH2CSGC

## Natural/Washi

Roll Width



Frost Walnut Smoke SH2PTFWS




**Rikyu** sh2ptrk



Yamato SH2PTYA



Altair SH2FGAT




Vega SH2FGVG

 $\Lambda$ 

١.

## Fabric



and the later	di setten	letteri		a la compañía de la c		
10-10-1 10 (Bb-1) 000		19821 897 51		10.5 10 100	ALC: NOT O	100.1109-10
開設を知る場合	a 11 Alex   Beer	'en # 1:	10.00.00	22,000	100 100 1	TOTAL COLUMN
100 200 40 (mm A 400	t b. think well	- BELL 00.0	10.16.003	di Mani	DR MART	the set
10 5 5 5 3b 4 10	E. C. ROET AND	Watt ter (b.	10 H H H	\$61.00 Am	But dans	CR125711
連載をかけた		ane this	the state of state	2220		
#8(1 # 3 #		· Select AP dots	通道法	the latter.	107 10001	0.00
·····································	a di si si sua	Aud (6.11)	the fill and	1.000	daught	100
1000 1000 1 mm		(四)(日)(1)	道목감	12 50 62	11 10001	(1) (2) (2) (2) (2) (2) (2) (2) (2) (2) (2
10000000	i i incisi	A	896	影响器	95 (Mit)	COLUMN T
litite to be a similar to be	(1) III) im	1001001	894	前)前期	1000000	1047-542
(5.30 E per 1 60	221 WATE (BA	.0001011	ar 10 10 1	to c to file	1.0 2011	100.011
22222012		福行品行	10.02	fitum.	eint 10011	10011100/020
10 Kb # 401; 200 60 Kb # 50 K		200 Sec. 1	1000	ALC: A DESIGN	874 MBD 4	penci reary De
the second second second	5 - 5 atras - 50-50	20. 20.	1851	Si A GILI		daning all
	12100100	100.001	a i i i i	FIGHT	this start i	
18.31 S Tara 40		diate and the state	1.01	£16480	the set of	101.02
of he as term of	A 100.900	Hart Str.	2.5.51	015.151		88F
REPUBLIC IN	178 100 100	1001003	首席的	DI DI TUTO	0.0 (0) (1)	100.000.00
10.00 07 10 10 10	dry which much	「「「「「「」」		Real Ora	1000	10110
(H 125.22 dr.m. 402	IS PROPER	THE R. LEWIS CO., LANSING MICH.	526	Killes and	Soft start i	
1845 H 26 W	2 10 100	100013000	166		11 11 1	
200 B B B B B B B B B B B B B B B B B B	反抗的	「東京)開き	日田 御	120718		101100
nit 15 ill ford 40.	ift barr Die	(File) (E)(1)	1	100.10	nat unit i	liger and the
<b>医新发明系</b>	運動開	(原用)	통공동	協調理	照照け	
	E 153 Del	REIDIS	100	10101	10 1025	10100
\$55 \$12.000 to:100 \$66.1	15 611466	「御田町」	168	100,000,000	調査部	
No. 10, 1, 10, 10, 10, 10, 10, 10, 10, 10,	8 25 2B	· (明) (m)	155		10.001	
THE REAL PROPERTY AND	10,000	Maria and	100	20101-0		and the loss
1.114.0110	12 60 400	100.003		印刷印	1001	
14,32 (0.003 d) 14 (15 (0.003 d)	18. par. par. 19. par. par.	NAME OF TAXABLE PARTY.	200	1100 10	A REAL PROPERTY AND	2100
	212.00	With a state of		1200.59 100+48	N 10 100 1	COLUMN TOWN
and Real and Advantage of the	S 251 625	A DESCRIPTION OF A		Annual Sold	20 00 1	Sec. 23.
of the last sector dest	53 SHEE 885	Manual States	市田田田	Routed likes	241 4001	and had
100000000000000000000000000000000000000	101 Hold Brill	1000		1000	10000	and the second second

Linen Crystal

S	н	2	L	N	С	ĸ	


ALC: NOT THE OWNER.			and the last of th
the late later of the later			
ment life cit. (ment 1.5.1)	w me anti-		
	1		10 (B.) (B.) (B.)
	t and allowing a fr	III, Said I & Hand Stationers I	
and in the case of the	PROBABILITY INCOMENTATION	In the 1 4 New Yorkships	And I Take of Long
E ( E ( E ) 3 ) 3			
And A Lot of Lot A		to the I to Ministerio	that is a local state watting
and Film and Film	E ANNA A CANADA A A A A A A A A A A A A A A A A A		
street 1 total (from street)	makent manufation in an	and they be welling	State of the state
and I have been here	minute second r d o	to day he to essention	
THE FIT IN THE FIT			

#### Linen


SH2FGLN

A REAL POINT OF CREATER OF THE ALL OF THE AL	
THE STREET BERLEY AND A STREET BELLEVEL	
	01012200mm
	100000000000000000000000000000000000000
	222242004
	222293354 <b>4</b> 886
·····································	
	THE R P LEADER
FREE CLEANER CARDER CONTRACTOR CONTRACTOR	1000010000
	110000000000000000000000000000000000000
	1
	100000000000000000000000000000000000000
	220990.0 <b>00</b> 0
	CONTRACTOR DE LA CONTRACT
	101000
	100000000000
20500000000000000000000000000000000000	


Buckram SH2FGBU




Burlap SH2FGBL



Canvas SH2FGCV



Sensai Linen SH2FGSE




Buckram Pearl + Gray SH2FGBUG



Weave Pearl + Dark Gray SH2EMWG


------ Roll Width -----



Burlap Champagne Gold sh2csBLc



Canvas Champagne Gold sH2CSCVC




Sensai Linen Champagne Gold sH2CSSEC



Weave Pearl SH2EMWP

Fabric


## Geometric




Cut Glass Pearl SH2CSCP

Roll Length

## Geometric



Grid SH2FGGD




**Grid** Reflect SH2SIGDR


SDEDEDEDEDEDEDE

Chain Mesh Reflect SH2SICMR


Roll Width



Cut Glass




Cut Glass Pearl SH2CSCP



Cut Glass Silver SH2CSCS

## Stripe





Λ

Roll Length




String SH2PTST



String Reverse SH2PTSTR



Fine String SH2PTFS



Fusion Pearl SH2CSFP




Wind SH2PTWD




Safari SH2PTSR


## Stripe




Shutie Black SH2BKST




Arpa SH2FGAP



**Агра** Black sн2вкар



Seattle SH2DGST




Shutie SH2FGST

# Stripe



Arpa Crystal SH2APCR


<



Fine SH2FGFN



Seattle Fine SH2DGST-F



Shutie Black SH2BKST


Λ

## Stripe/Border



Leise SH2FGLS


## Stripe/Border



Leise SH2FGLS

#### Paracell


SH2FGPR



#### Slat SH2FGSL



#### Dot




Vista SH2FGVI

#### 3M<sup>™</sup> FASARA<sup>™</sup> Glass Finishes



Λ


Roll Length




Aura 9 SH2PCA9




Luna 9 SH2PCL9



Luna 6 SH2PCL6



Vista SH2FGVI



Shizuku SH2FGSK



Kanon SH2FGKN

## **CRYSTAL Dusted and Frosted**



This custom-cut design was created using  $3M^{**}$  CRYSTAL Dusted White pattern.



DICHROIC DF-PA Chill

## **CRYSTAL Dusted and Frosted**



Dusted White 7725SE-314



Frosted White 7725SE-324



Frosted Gold 7725SE-331

## DICHROIC




Blaze DF-PA Blaze



Chill DF-PA Chill

## Explore the possibilities with 3M<sup>™</sup> Glass Finishes.



Illumina Black SH2BKIM



3M Commercial Solutions 3M Center, Building 220-12E-04 St. Paul, MN 55144-1000

Phone 888-650-3497 Web 3M.com/AMD



3M, DI-NOC and FASARA are trademarks of 3M. All other trademarks are property of their respective owners. Please recycle. © 3M 2019. All rights reserved. DIGITAL 98-0406-0167-0 JR-9710-5877-1 FAS-201-A